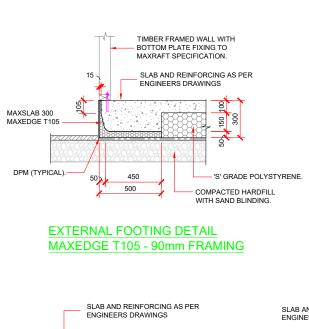
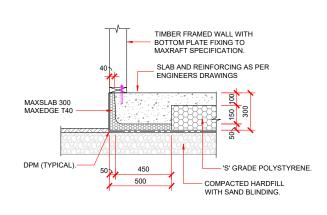
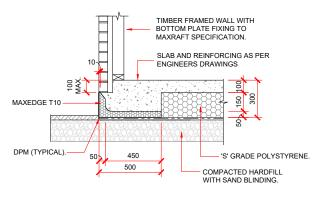
100mm CONCRETE + 200mm POLY

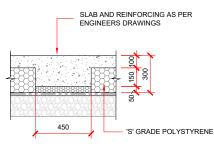


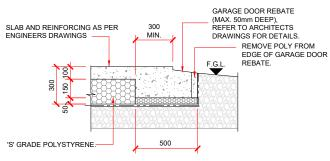


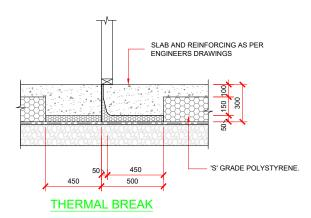


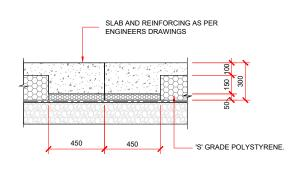
EXTERNAL FOOTING DETAIL MAXEDGE T40 - 140mm FRAMING

BRICK / STONE VENEER REBATE DETAIL





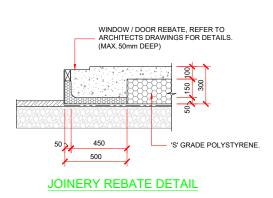


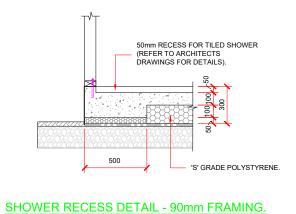


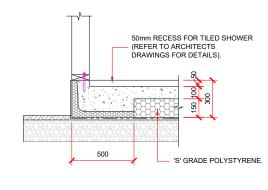
INTERNAL FOOTING DETAIL

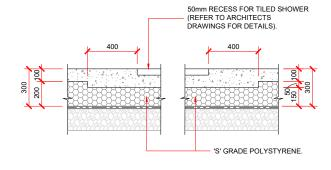
GARAGE DOOR REBATE DETAIL

FREE JOINT / CONTROL JOINT DETAIL









SHOWER RECESS DETAIL - 140mm FRAMING.

SHOWER RECESS DETAIL.

MAXSLAB STD 300

DATE: 28/11/2023